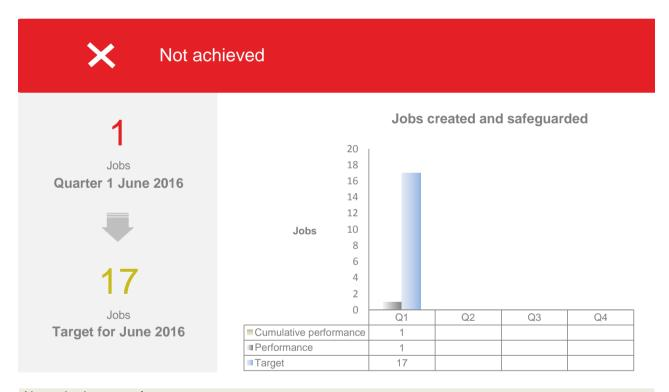




Jobs created as a result of the Council's support

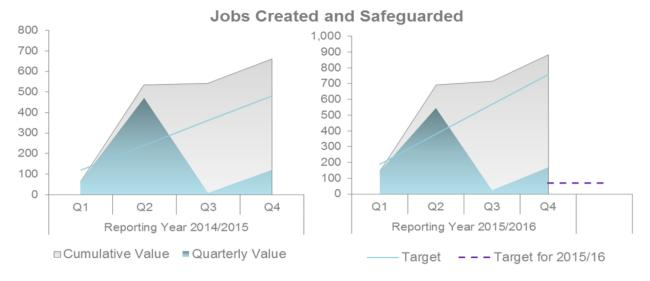
Jobs created and safeguarded

Number of jobs created and safeguarded as a result of the Council's support.

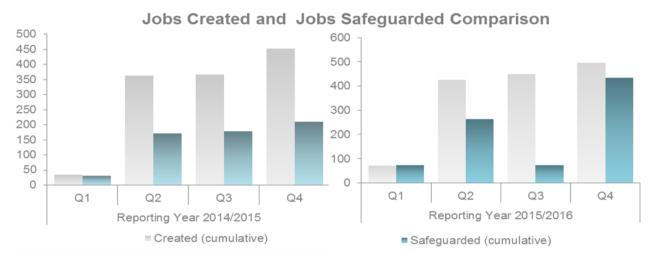


About the latest performance

We record jobs created/safeguarded when the post has been in place for 6 months, of which there has been 1 so far this year. From the direct business advice services that we operate we anticipate that businesses have created 250 jobs and these will be proved when the posts have been in existence for 6 months or longer. The year end forecast has been amended accordingly.



	Reporting Year 2014/2015				Reporting Year 2015/2016				
	Q1	Q2	Q3	Q4	Q1	Q2	Q3	Q4	Target 2016/17
Cumulative Value	63	533	542	661	145	690	714	884	
Quarterly Value	63	470	9	119	145	545	24	170	
Target	121	242	363	482	190	380	570	758	70



	Reporting Year 2014/2015				Reporting Year 2015/2016			
	Q1	Q2	Q3	Q4	Q1	Q2	Q3	Q4
Created (cumulative)	33	363	365	451	71	426	450	495
Safeguarded (cumulative)	30	170	177	210	74	264	74	434

About the target

The council commissions a series of programmes which help business leaders to grow their business. This includes the building of business sites and premises for selling or renting to businesses which are growing. We do this in order to create jobs in the county, and the jobs are counted in this target.

About the target range

About benchmarking





Jobs created as a result of the Council's support

Businesses supported by the Council

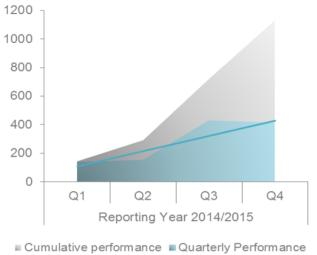
Number of businesses who receive direct support and advice from services the Council commission.

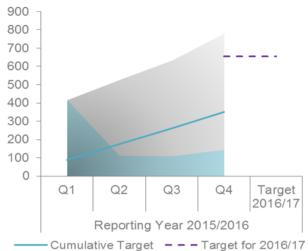


About the latest performance

Thirteen businesses were assisted by our Economic Development Investment team for the period between April to June. Through our Lincolnshire Business Growth Hub we supported an additional 110 businesses for 2 hours or more during the same period. The majority of the programmes ended in December 2015, with further European Rural Development Fund (ERDF) funded programmes expected to start later in the year. The delay to our bid, which is due to the slow government processes and uncertainty following the EU referendum vote, for additional funding for growth hub services means that we have not been able to extend the service - and therefore increase the number of businesses assisted to the Q1 target. We remain hopeful that the bid will be approved presently, and that the target will be achieved.

Businesses supported to improve their performance





	Reporting Year 2014/2015				Reporting Year 2015/2016				
	Q1	Q2	Q3	Q4	Q1	Q2	Q3	Q4	Target 2016/17
Cumulative performance	137	286	715	1,127	415	525	634	779	
Cumulative Target	107.25	214.5	321.75	429	88	175	263	350	654
Quarterly Performance	137	149	429	412	415	110	109	145	

About the target

The council commissions a series of programmes which help business leaders to grow their business. The businesses who receive support will grow, creating jobs and other opportunities (e.g. supply chain) and the number of businesses counted in this target.

About the target range

About benchmarking





Jobs created as a result of the Council's support

Qualifications achieved by adults

Number of qualifications achieved (Skills programmes, vocational training programmes, adult and community learning) through programmes support by the council.



About the latest performance

The qualifications are achieved through the Adult Learning programme, which includes some apprenticeships and traineeships. The 117 qualifications are comprised of; 31 Functional Skills - English, 15 Functional Skills - Maths, 59 First Aid, 1 BTECH L2 Personal & Social Development, 2 L3 Diplomas in Business Administration and 9 Skills for Employment & Further Learning qualifications.





	Reporting Year 2015/2016							
	Q1	Q2	Q3	Q4	Target 2016/17			
Cumulative Performance	71	796	934	978				
Quarterly Performance	71	725	138	44				
Target	45	805	855	902	630			

About the target

The council commissions a series of training schemes which help individuals to gain skills. These training schemes are focused on the skills that employers need. Employers can understand an individual's skills level by the qualification that they hold, hence the reason that we count the number of qualifications achieved.

About the target range

About benchmarking

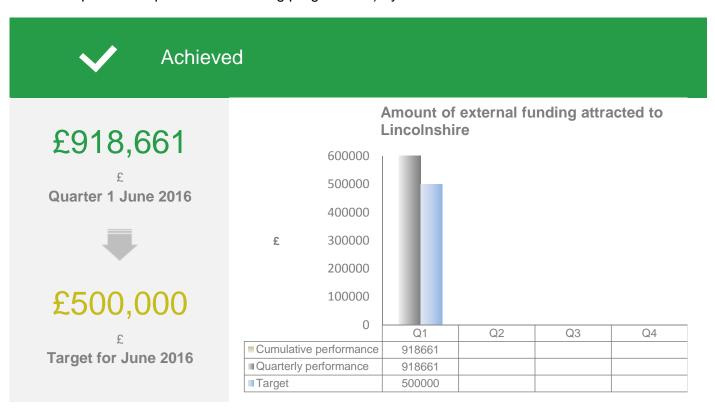




Jobs created as a result of the Council's support

Amount of external funding attracted to Lincolnshire

Amount of external funding attracted to Lincolnshire (including Greater Lincolnshire Local Enterprise Partnership and European Union funding programmes) by the council.



About the latest performance

In the period from April to June 2016; three European Agricultural Fund for Rural Development (EAFRD) programmes were approved to a total grant value of £668,661.00. Managing Agents are not contracting with projects yet, but we have a number of European Rural Development Fund (ERDF) projects at their final approval state, with full application being submitted for both programmes by the end of the month. We have bid for Growth Deal funding which will be submitted to national government by 28 July 2016 with decisions on allocations expected in Quarter 3. There has been £250,000 of Growth Hub funding attracted in this quarter.

Amount of external funding attracted to Lincolnshire



	Reporting Year 2015/2016							
	Q1 Q2 Q3 Q4 2							
Performance	-	-	33,400,000	42,877,794				
Target	34,000,000	48,800,000	54,800,000	54,800,000	15,000,000			

About the target

EU growth fund £3 million - Internal/external projects contracted for European Regional Development Fund (ERDF), European Social Fund (ESF) and European Agricultural Fund for Rural Development (EAFRD)

£12 million European Growth Deal Round III - It is anticipated that a further Growth Deal (Round III) will be awarded in 2016/17 which is likely to be less than £14.8 awarded previously.

About the target range

About benchmarking